

#### Let's Brack The Boundaries of Imagination

- No Weld Joints
  ★ Corrosion free
  ★ Light Weight
  ★ Aesthetic appeal
  ★ Easy installation
  ★ Maintepar



Expanded Stretched metal sunscreen facade and architectural mesh to protect and beautify your building

## Multiple uses in different area























## Multiple uses in different area
















### Introduction of metal grill






# Architectural Facades

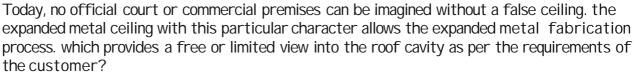
Our architectural messes give freedom to contemporary design and are extremely versatile for it. the combination across interior and exterior architectural projects are currently sustainable. our expertise and experience in building brands, architecture means our nets, in addition to the recent prestigious, many historical landmarks, have been included in the building Projects. the mesh needs to be combined to create interesting visual effects.

It is easy to understand that every architectural project is very important to us in its needs and opportunities.

With the dedicated known specification we will ensure that you receive the information and guidance are needed to create the effect of your will.

## False Ceiling





The ceiling can illuminate the space under the expanded metal, for example, we can say the superpower of artificial or natural light. the design can be made when the lights are installed on top of the lattice construction. bizarre our mesh transformation is capable of creating an inexhaustible spectral surface structure. Rhombus or square mesh, open or closed system, be it our wide spectrum. Gives a different dimension to your premises.



### Introduction of metal grill





# Interior Designs: Commercial & Residential

It is important for commercial and residential premises to communicate their image optically. Privacy includes the ability to create fittings and fixtures that blend in with the background, at the same time, the tools need to be strong enough to withst and constant heavy strains.inter-industrial and residential trends towards transparency and openness, the only preferred choice for modern architectural systems is expanded metal.

## Sun Screen & Wind Protection Lattices





We built a sun protection system with slots made of expanded metal that made it easier. Multiple uses: During the day, heat insulation, sun protection and last but not least. the innumerable individual domes that are formed during the expansion metal functions as numerous sun protection slats. individual slats will appear at nearby times. transparent from all sides: From outside or inside, transparent from all sides. air protection slots cannot meet the strictest safety requirements related to safety. building against people, vehicles and jet streams, but prevents damage to aircraft caused by the reverse transformation of the jet stream. air protection lattices are made to suit individual needs Site. a particularly strong argument for a combination of transparency and reliable protection for this application.

### Introduction of metal grill






## Balcony And Window Guards

They provide reliable maintenance-free protection against vandalism, forced entry and accidents. breakdown These guards protect your window and building as well as your child's fall protection. Suitable for playgrounds, ball fields, low roof failures and areas next to downstairs windows. allows full window operation for confined areas in small children where optimal airflow is present.

# Fencing and Security Perimeters





It gives protection to a new character. prevents closeness of mesh opening use of powerful cutting tools. a high number of nodes requires more than three times the time. the number of cuts is one when compared to the aforementioned standard mesh. this mesh of holes of the same size has been tested and adopted by various judicial authorities in Praise for its excellent penetration protection. fencing Design: Choose between open, transparent mesh for fences that allow visitors. close the yard or mesh to ensure prudence. The intelligent design of the net protects you from this. Investigating guests, however, offer adequate transparency to prevent attendance. A closed wall, Large and small nets are available in the open. Stable metal construction additionally offers high resistance against storms and vandalism.

#### Audi 10



WIDTH

(MM) 915 / 1220



LENGTH

(MM)

2650 / 5300



MATERIAL

Alu./MS/


Cu/BR







#### Audi 15




















#### Audi Stag




















#### Meftal 2.5






















#### Rosey-10



SWM Inner Opening 20mm

LWM Inner Opening 55mm

Strand Width 11mm

Material

Thickness 1.5/2/3 mm

Width (mm) 915 / 1220

Length (mm) 2000 / 4000

Alu. / MS / Cu/BR

% Open Area 40

#### Rosey Wave




LWM Inner Opening 40mm

Strand Width 3mm

Thickness 1.5/2/3

mm





#### Width (mm) 915 / 1220

SWM Inner

Opening

15mm

Width


(mm)

915 / 1220

Length (mm) 2400 / 4800

Material Alu. / MS / Cu/BR

#### Rosey 15



SWM Inner Opening 18mm

LWM Inner Opening 58mm

Strand Width 15mm

**Thickness** 1.5/2/3

mm

% Open

Width (mm) 915 / 1220

Length (mm) 1500 / 3000

Material

Area Alu. / MS / 25 Cu/BR

#### Oxy 10



LWM Inner Opening 40mm

Length

(mm)

1800 / 3600

Strand Width 10mm


Material

Alu. / MS /

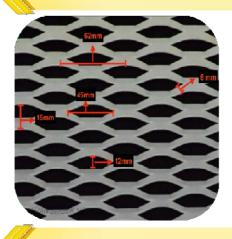
Cu/BR

Thickness 1.5/2/3

% Open Area 25



#### Oxy F-6



SWM Inner Opening 12mm

LWM Inner Opening 45mm

Strand Width 6mm

Thickness 1.5/2/3 mm

Width (mm) 915 / 1220

Length (mm) 1850 / 3700

Material Alu. / MS /

Cu/BR

% Open Area 35


Meftal L



LWM Inner Opening 26mm

Strand Width 4.5mm

Thickness 1.5/2/3




Width (mm) 915 / 1220

Length (mm) 1800 / 3600

Material Alu. / MS / Cu/BR

% Open Area 35

#### Sky



**SWM** Inner Opening 9mm

LWM Inner Opening 25mm

Strand Width 8mm

Thickness 1.5/2

mm

4.5mm

Width (mm) 915 / 1220

Length (mm) 1600 / 3200

Material Alu. / MS /

Cu/BR

% Open Area 25

#### Leaf



5WM Inner Opening

Width

(mm)

915 / 1220

29mm

LWM Inner Opening 95mm

Length

(mm)

4500 / 9000

Strand Width 4mm

Material

Alu. / MS /

Cu/BR


Thickness 1.5/2/3

% Open Area

85



## Air



SWM Inner Opening 13mm

LWM Inner Opening 60mm

Strand Width 11mm

Thickness 1.5/2/3 mm

Width (mm) 1220

Length (mm) 1650 / 3300

Material Alu. / MS / Cu/BR

% Open Area 20

Sea-9




LWM Inner Opening 80mm

Strand Width 9mm

Thickness 1.5/2/3

mm





(mm) 1220

SWM Inner

Opening

14mm

Width

(mm)


915 / 1220

Width

Length (mm) 1550/3100

Material Alu. / MS / Cu/BR

#### Sky



**SWM** Inner Opening 9mm

LWM Inner Opening 25mm

Strand Width 8mm

Thickness 1.5/2

mm

Width (mm) 915 / 1220

Length (mm) 1600 / 3200 Material Alu. / MS / Cu/BR

% Open Area 25

#### Audi Wave 6



LWM Inner Opening 70mm

Length

(mm)

1800 / 3600

Strand Width 6mm

Material

Alu. / MS /

Cu/BR

**Thickness** 1.5/2/3

> % Open Area

55




#### **Product Range** Olive 3 SWM Inner LWM Inner Strand Thickness Opening Opening Width 1.5/2/3 9mm 15mm 3mm Length Width % Open Material (mm) (mm) Area 915 / 1220 Alu. / MS / 55 2500 / 5000 Cu/BR Cross 30 SWM Inner LWM Inner Strand Thickness Opening Opening Width 1.5/2 32mm 28mm 2mm Length Width % Open Material (mm) (mm) Area 915 / 1220 Alu. / MS / 9000 / 1800 90 Cu/BR **Details & Rate Chart**



#### **COLOUR SHADE CARD**

Interior & Exterior Both With 15 Year Guarantee













































Premium Quality Aluminum Products